University of New Hampshire

University of New Hampshire Scholars' Repository

Space Science Center	Institute for the Study of Earth, Oceans, and Space (EOS)
----------------------	--

2000

Summary of the first COMPTEL source catalogue

V Schonfelder Max-Planck-Institut für extraterrestrische Physik

K Bennett ESTEC

J J. Blom Space Research Organization of the Netherlands

H Bloemen Space Research Organization of the Netherlands

W Collmar Max-Planck-Institut für extraterrestriche Physik

See next page for additional authors

Follow this and additional works at: https://scholars.unh.edu/ssc

Part of the Astrophysics and Astronomy Commons

Recommended Citation


Summary of the first COMPTEL source catalogue Schönfelder, V. and Bennett, K. and Blom, J. J. and Bloemen, H. and Collmar, W. and Connors, A. and Diehl, R. and Hermsen, W. and Iyudin, A. and Kippen, R. M. and Knödlseder, J. and Kuiper, L. and Lichti, G. G. and McConnell, M. and Morris, D. and Much, R. and Oberlack, U. and Ryan, J. and Stacy, G. and Steinle, H. and Strong, A. and Suleiman, R. and van Dijk, R. and Varendorff, M. and Winkler, C. and Williams, O. R., AIP Conference Proceedings, 510, 596-600 (2000), DOI:http://dx.doi.org/10.1063/1.1303272

This Conference Proceeding is brought to you for free and open access by the Institute for the Study of Earth, Oceans, and Space (EOS) at University of New Hampshire Scholars' Repository. It has been accepted for inclusion in Space Science Center by an authorized administrator of University of New Hampshire Scholars' Repository. For more information, please contact Scholarly.Communication@unh.edu.

Authors

V Schonfelder, K Bennett, J J. Blom, H Bloemen, W Collmar, A Connors, R Diehl, W Hermsen, A lyudin, R M. Kippen, J Knodlseder, L Kuiper, G G. Lichti, Mark L. McConnell, D Morris, R Much, U Oberlack, James M. Ryan, G Stacy, H Steinle, A W. Strong, R Suleiman, R VanDijk, M Varendorff, C Winkler, and O R. Williams





Summary of the first COMPTEL source catalogue

V. Schönfelder, K. Bennett, J. J. Blom, H. Bloemen, W. Collmar, A. Connors, R. Diehl, W. Hermsen, A. Iyudin, R.M. Kippen, J. Knödlseder, L. Kuiper, G. G. Lichti, M. McConnell, D. Morris, R. Much, U. Oberlack, J. Ryan, G.Stacy, H. Steinle, A. Strong, R. Suleiman, R. van Dijk, M. Varendorff, C. Winkler, and O. R. Williams

Citation: AIP Conference Proceedings **510**, 596 (2000); doi: 10.1063/1.1303272 View online: http://dx.doi.org/10.1063/1.1303272 View Table of Contents: http://scitation.aip.org/content/aip/proceeding/aipcp/510?ver=pdfcov Published by the AIP Publishing

Articles you may be interested in Gamma ray astronomy

AIP Conf. Proc. 516, 195 (2000); 10.1063/1.1291477

Data analysis techniques for stereo IACT systems AIP Conf. Proc. **515**, 318 (2000); 10.1063/1.1291386

AGILE: A gamma-ray mission AIP Conf. Proc. **510**, 746 (2000); 10.1063/1.1303299

The Very Energetic Radiation Imaging Telescope Array System (VERITAS) AIP Conf. Proc. **510**, 637 (2000); 10.1063/1.1303279

The Solar Tower Atmospheric Cherenkov Effect Experiment (STACEE): New results at 100 GeV AIP Conf. Proc. **510**, 632 (2000); 10.1063/1.1303278

Summary of the First COMPTEL Source Catalogue

V. Schönfelder^{*}, K. Bennett^{||}, J.J. Blom[†], H. Bloemen[†],

W. Collmar^{*}, A. Connors[‡], R. Diehl^{*}, W. Hermsen[†], A. Iyudin^{*}, R.M. Kippen[‡], J. Knödlseder[§], L. Kuiper[†], G.G. Lichti^{*},

M. McConnell[‡], D. Morris[‡], R. Much^{||}, U. Oberlack^{*}, J. Ryan[‡],

G. Stacy[‡], H. Steinle^{*}, A. Strong^{*}, R. Suleiman[‡], R. van Dijk^{||},

M. Varendorff^{*}, C. Winkler^{||}, and O.R. Williams^{||}

* Max-Planck-Institut für extraterrestrische Physik, D-85740 Garching, Germany [†]SRON-Utrecht, Sorbonnelaan 2, NL-3584 CA Utrecht, The Netherlands

[‡]Space Sience Center, University of New Hampshire, Durham, NH 03824-3525, USA [∥]Astrophysics Division, ESTEC, NL-2200 AG Noordwijk, The Netherlands [§]Centre d'Etude Spatiale des Rayonnements (CESR), BP 4336, F-31029 Toulouse Cedex, France

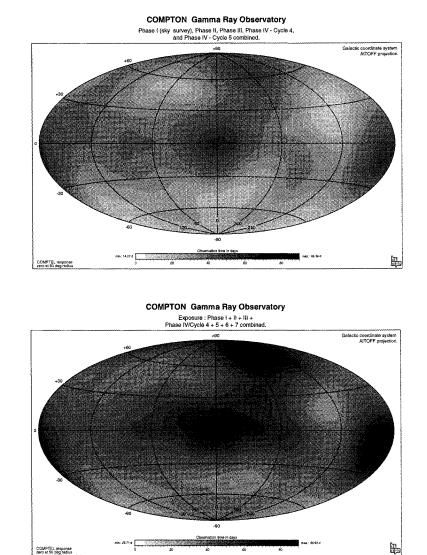
INTRODUCTION

The imaging Compton telescope COMPTEL aboard NASA's Compton Gamma-Ray Observatory has opened the MeV gamma-ray band as a new window to astronomy. COMPTEL provided the first complete all-sky survey in the energy range 0.75 to 30 MeV. The catalogue, presented here, is largely restricted to published results from the first five years of the mission (up to Phase IV / Cycle-5). In a few cases, more recent results have been added.

The catalogue contains firm as well as marginal detections of continuum and line emitting sources and presents upper limits for various types of objects. The numbers of the most significant detections are 32 for steady sources and 31 for gamma-ray bursters. Among the continuum sources, detected so far, are spindown pulsars, stellar black-hole candidates, supernova remnants, interstellar clouds, nuclei of active galaxies, gamma-ray bursters, and the Sun during solar flares. Line detections have been made in the light of the 1.809 MeV ²⁶Al line, the 1.157 MeV ⁴⁴Ti line, the 847 and 1238 keV ⁵⁶Co lines, and the neutron capture line at 2.223 MeV. For the identification of galactic sources, a modelling of the diffuse galactic emission is essential. Such a modelling at this time does not yet exist at the reqired degree of accuracy. Therefore, a second COMPTEL source catalogue will be produced after a detailed and accurate modelling of the diffuse interstellar emission has become possible.

Here, only a summary of the First COMPTEL Source Catalogue is given. The

CP510, *The Fifth Compton Symposium*, edited by M. L. McConnell and J. M. Ryan © 2000 American Institute of Physics 1-56396-932-7/00/\$17.00



complete catalogue will appear in the Astronomy and Astrophysics Supplement Series [1].

FIGURE 1. COMPTEL Exposure Maps. *Top:* Phase I to Phase IV / Cycle-5 (April 1991 to October 1996). *Bottom:* Phase I to Phase IV /Cycle-7 (April 1991 to December 1998).

OBSERVATIONS AND EXPOSURES

The effective COMPTEL exposure of the entire sky from the sum of all observations from the beginning of the mission to Phase IV /Cycle-5 is presented in Fig. 1 (top). For illustration, the improvement in exposure up to Phase IV / Cycle-7 is shown in Fig. 1 (bottom), as well. The deepest exposures were obtained in the Galactic Center and anticenter region, where effective observation times up to $6 \cdot 10^6$ (about 70 days) have been obtained.

COMPTEL SENSITIVITY

In its telescope mode COMPTEL has an unprecedented sensitivity. Within a 2-week observation period it can detect sources, which are about 10-times weaker than the Crab. By adding up all data from a certain source that were obtained over the entire duration of the mission, higher sensitivities can be obtained. Table 1 summarizes the achieved point-source sensitivities for a 2-week exposure in Phase I of the mission ($t_{eff} \sim 3.5 \cdot 10^5$ sec), and for the ideal cases, when all data from a certain source in the Galactic Center or anticenter (where the exposure is highest) are added from either Phase I to III ($t_{eff} \sim 2.5 \cdot 10^6$ sec) or Phase I to IV /Cycle-5 ($t_{eff} \sim 6 \cdot 10^6$ sec). (Phase I ended in November 1992, Phase III in October 1993, and Phase IV/Cycle-5 in October 1996.)

From this table rough upper limits can be derived for those objects, which are not contained in the catalogue by deriving the effective exposure from Figure 1.

·		· · ·	·····
	3σ Flux Limits $[10^{-5} \text{ photons cm}^{-2} \text{ sec}^{-1}]$		
$\mathrm{E}_{\gamma}[MeV]$	2 weeks in Phase 1	Phase $1+2+3$	Phase 1+2+3+4 (Cycle-5)
0.75 - 1	20.1	7.4	3.7
1 - 3	16.8	5.5	3.8
3 - 10	7.3	2.8	1.7
10 - 30	2.8	1.0	0.8
1.157	6.2	2.0	1.6
1.809	6.6	2.2	1.6
	l		

TABLE 1. From this table rough upper limits can be derived for those objects, which are not contained in the source catalogue, by deriving the effective exposure from Fig. 1.

598

RESULTS

Table 2 summarizes the most significant source detections $(\geq 3\sigma)$ from the main source catalogue paper [1], and Fig. 2 gives an all-sky view of these sources. Six of the listed sources extend over larger areas. Their extent may actually be due to a larger number of - so far - unresolved point sources (see especially Cygnus region in 1.809 MeV [2], GRO J 1823-12 [3], and HVC complex C [3]).

Type of Source	No. of Sources	Comments	
Spin-Down Pulsars:	3	Crab, Vela, PSR B1509-58.	
Stellar Black-Hole Candidates:	2	Cyg X-1, Nova Persei 1992 (GRO J0422+32).	
Supernova Remnants: (Continuum Emission)	1	Crab nebula.	
Active Galactic Nuclei:	10	CTA 102, 3C 454.3, PKS 0528+135, GRO J0516-609, PKS 0208-512, 3C 273, PKS 1222+216, 3C 279, Cen A, PKS 1622-297.	
Unidentified Sources:		1	
• b < 10°	4	GRO J1823-12, GRO J2228+61 (2CG 106+1.5), GRO J0241+6119 (2CG 135+01), Carina/Vela region (extended).	
• b > 10°	5	GRO J1753+57 (extended), GRO J1040+48, GRO J1214+06, HVC complexes M and A area (extended), HVC complex C (extended).	
Gamma-Ray Line Sources:			
• 1.809 MeV (²⁶ Al)	3	Cygnus region (extended), Vela region (extended, may include RX J0852-4621), Carina region. Cas A, RX J0852-4621 (GRO J0852-4642). SN 1991T. GRO J0317-853.	
 1.157 MeV (⁴⁴Ti) 0847 and 1.238 MeV (⁵⁶Co) 2.223 MeV (n-capture) 	2 1 1		
Gamma-Ray Burst Sources: (within COMPTEL field-of- up to Phase IV/Cycle-5)	31	Location error radii vary from 0.34° to 2.79° (mean error radius: view 1.13°).	

TABLE 2. Summary of Most Significant COMPTEL Source Detections.

599

COMPTEL Source Catalogue

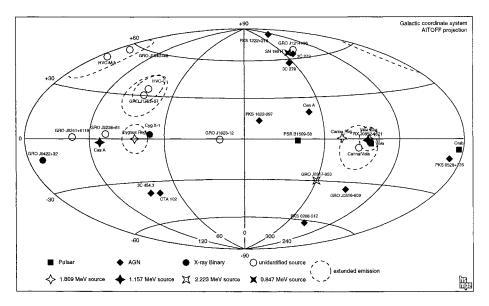


FIGURE 2. All-Sky View of the COMPTEL Source Catalogue.

ACKNOWLEDGEMENT

The COMPTEL project is supported by the German government through DLR grant 50 Q 9096 8, by NASA under contract NAS5-26645, and by the Netherlands Organization for Scientific Research NWO.

REFERENCES

- 1. Schönfelder, V. et al. Astron. & Astrophys. Suppl. Series, submitted for publication.
- 2. Plüschke, S. et al., these proceedings.
- 3. Williams, O.R. et al., these proceedings.

600